Speedcenter

Comunication center between units Speedmatic, Speedbox and Speedboard.

It can be comunicated up to 4 units Speedmatic, Speedbox and Speedboard MASTER operating in MASTER-SLAVE mode, managing the start and stop of these devices. Speedcenter includes a control panel with LCD screen, warning led-lights, push-buttons for configuration and manual start-stop. I





S101040

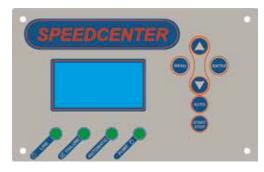
S101228

SELECTION TABLE

	S101040	S101228
Speedmatic - complete range	\checkmark	
Speeedbox - complete range		\checkmark
Speedboard 1006MT - 1010MT	\checkmark	
Speedboard 1305TT - 1309TT - 1314TT		\checkmark



CONTROL PANEL

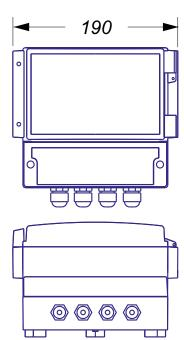


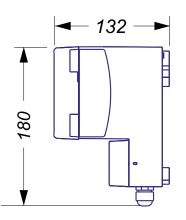
Control panel includes LCD screen, warning leds, push-buttons, START-STOP, AUTOMATIC and configuration system.

TECHNICAL CHARACTERISTICS

	S101040	S101228	
General supply voltage	12 Vcc *	~ 1 x 230 Vac	
Communication points	4		
Wiring	4 x 0,25		
Protection index	IP65		
Max environment temperature	55 °C		
SCREEN	STN-GRAFIC 64 X 128 digits		
Throught Speedmatic's communication cable			

DIMENSIONS





*

